Specification of Thermoelectric Module

TEC1-12703

Description

The 127 couples, 40 mm × 40 mm size module which is made of selected high performance ingot to achieve superior cooling performance and greater delta T up to 70 °C, designed for superior cooling and heating up to 100 °C applications. If higher operation or processing temperature is required, please specify, we can design and manufacture the custom made module according to your special requirements.

Features

- No moving parts, no noise, and solid-state
- Compact structure, small in size, light in weight
- Environmental friendly
- RoHS compliant
- Precise temperature control
- Exceptionally reliable in quality, high performance

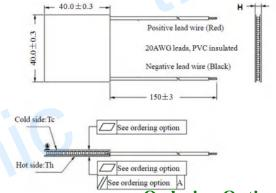
Application

- Food and beverage service refrigerator
- Portable cooler box for cars
- Liquid cooling
- Temperature stabilizer
- CPU cooler and scientific instrument
- Photonic and medical systems

Performance Specification Sheet

Th (°C)	27	50	Hot side temperature at environment: dry air, N ₂
DT _{max} (°C)	70	79	Temperature Difference between cold and hot side of the module when cooling capacity is zero at cold side
U _{max} (Voltage)	15.8	17.2	Voltage applied to the module at DT _{max}
I _{max} (amps)	4	4	DC current through the modules at DT _{max}
Q _{Cmax} (Watts)	39.8	43.8	Cooling capacity at cold side of the module under DT=0 °C
AC resistance (ohms)	3.0	3.35	The module resistance is tested under AC
Tolerance (%)	± 10		For thermal and electricity parameters

Geometric Characteristics Dimensions in millimeters



Ordering Option

Suffix	Thickness	Flatness/	Lead wire length(mm)
	(mm)	Parallelism (mm)	Standard/Optional length
TF	0:4.2±0.1	0:0.08/0.08	150±3/Specify
TF	1:4.2±0.03	1:0.03/0.03	150±3/Specify

Eg. TF01: Thickness 4.2 ± 0.1 (mm) and Flatness 0.03/0.03(mm)

Manufacturing Options

A. Solder:

B. Sealant:

1. T100: BiSn (Tmelt=138°C)

1. NS: No sealing (Standard)

2. T200: CuAgSn (Tmelt = 217°C)

2. SS: Silicone sealant

3. T240: SbSn (Tmelt = 240° C)

3. EPS: Epoxy sealant

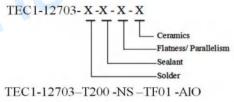
C. Ceramics:

D. Ceramics Surface Options:

1. Alumina (Al₂O₃, white 96%)

1. Blank ceramics (not metalized)

Naming for the Module



T200: CuSn (Tmelt=227°C)

NS: No sealing

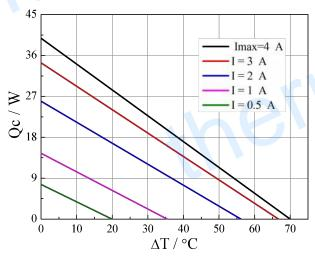
AlO: Alumina white 96%

TF01: Thickness ±0.1(mm) and Flatness/Parallelism (mm): 0.025/0.025

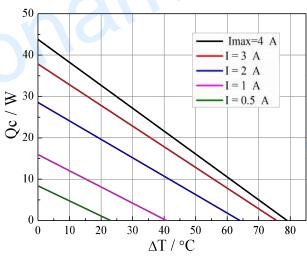
Specification of Thermoelectric Module

TEC1-12703

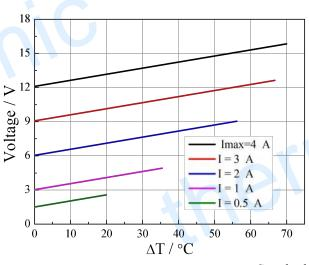


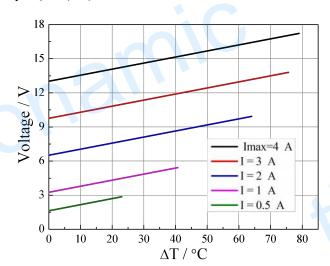


Performance Curves at Th=50 °C

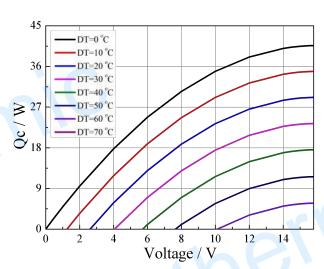


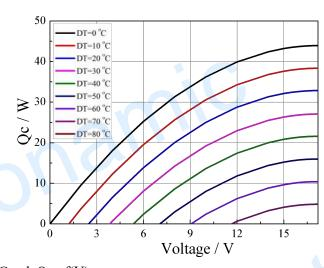
Standard Performance Graph Qc= f(DT)





Standard Performance Graph $V= f(\Delta T)$





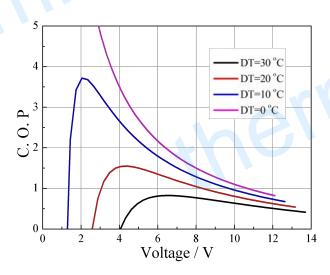
Standard Performance Graph Qc = f(V)

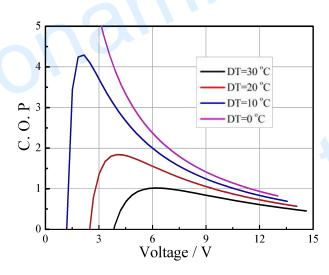
Specification of Thermoelectric Module

TEC1-12703

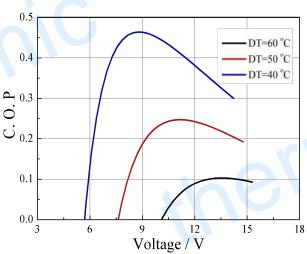
Performance Curves at Th=27 °C

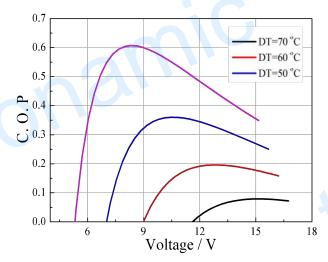
Performance Curves at Th=50 °C





Standard Performance Graph COP = f(V) of ΔT ranged from 0 to 30 °C





Standard Performance Graph COP = f(V) of ΔT ranged from 40 to 60/70 °C

Remark: The coefficient of performance (COP) is the cooling power Qc/Input power (V \times I).

Operation Cautions

- Attach the cold side of module to the object to be cooled
- Attach the hot side of module to a heat radiator for heat dissipating
- Storage module below 100 °C
- Operation below I_{max} or V_{max}
- Work under DC